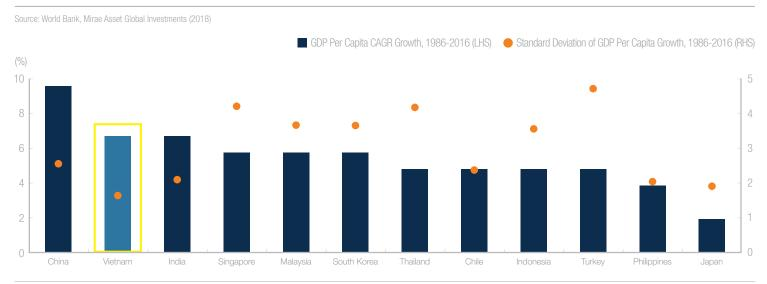


China and India attract the lion's share of attention for global investors seeking Asian investment opportunities. For the uninitiated, Vietnam may call to mind images of terraced rice fields, conical hats, and pho rather than capital markets. However, savvy global investors are increasingly focused on this Southeast Asian country's vast investment opportunities.

Vietnam is one of the fastest-growing economies in Asia, supported by a young and literate population of nearly 93 million people¹, relative political and economic stability, and strong

foreign direct investment (FDI). When running a long-run historical analysis of economic growth over three decades, Vietnam arises as one of the world's fastest-growing economies on a compound annual growth rate of over 6% (CAGR) with one of the lowest standard deviation of growth rates. This begs the question as to whether Vietnam will emerge as the next major growth story in the region. After closer examination, we believe that Vietnam is well on its way to becoming one of the most vibrant economies in the region as the tail of the proverbial Sino Dragon over the next decade due to a confluence of compelling attributes and factors.

Rapid and Stable Growth





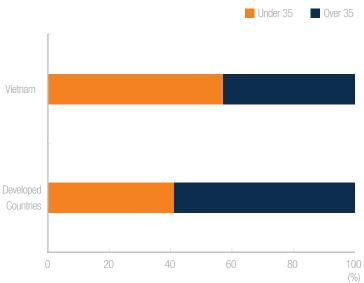
Structural Advantages: Youth and Education

Vietnamese are a young and bright bunch, with a great number attending tertiary education. Since the turn of the millennium, Vietnamese tertiary enrollment ratios have tripled from approximately 10% to over 30%. Teenage students emanating

from Vietnam consistently rank among the best-performing in mathematics, reading, and science in the world as per the Programme for International Student Assessment (PISA).²

Majority of Vietnamese are Under 35

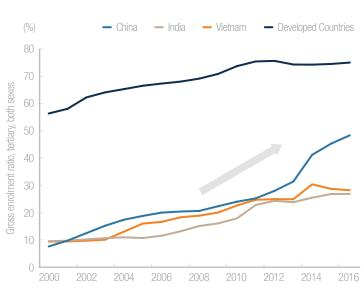
Source: UN, Department of Social Economic and Social Affairs, World Population Prospects (2017 Revision),



Note: The category "developed countries" equates to "high-income countries"

Rising Enrollment into Higher Education

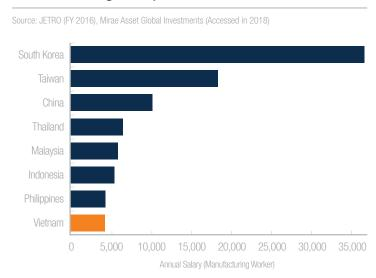
Source: UNESCO Institute of Statistics (Accessed in 2018)



Manufacturing that Attracts Foreign Direct Investment

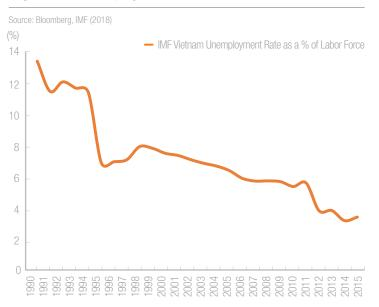
One of the key drivers for the country's growth has been Foreign Direct Investment (FDI). Since 2010, Vietnam's manufacturing sector has been a key attraction for FDI, as opposed to real estate in years prior. Foreign businesses often are attracted to the country's large pool of skilled, low-cost labor and its proximity to global supply chains. In particular, IT manufacturing FDI is booming, thanks to Korea, Japan and Taiwan's desire to diversify their manufacturing outside of China. This trend is expected to persist as China's total labor cost continues to rise. Unemployment in the country has fallen from 10% 25 years ago to low single digits currently.

Vietnamese Wage Competitiveness





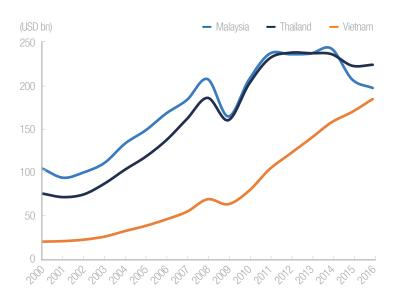
High Rates of Employment



The country has prioritized signing free trade agreements with key trading partners (e.g. Japan, EU and Korea) as a matter of important policy, surpassing neighbors in a host of trade measures. There are no less than 17 FTAs implemented or in negotiation as of the time of writing.3 These agreements have propelled outbound trade since the turn of the Millennium, and most notably since the Great Financial Crisis in 2008, whereas ASEAN neighbors have seen exports level off.

Overtaking Neighbors in Outbound Trade...

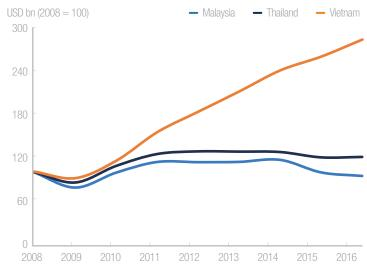
Source: World Trade Organization, Mirae Asset Global Investments (2017)



While these trends are encouraging, Vietnam has to tread a fine line as the majority of originating merchandise trade emanates from China while the United States is the largest consumer of

...as Post-Crisis Exports Surge

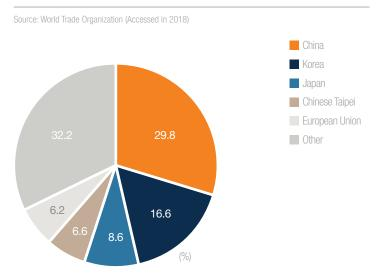
Source: World Trade Organization, Mirae Asset Global Investments (2017)



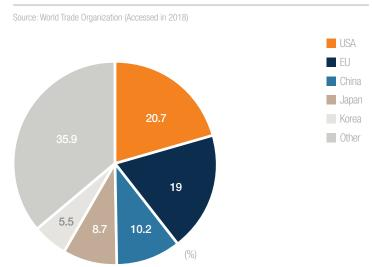
exports. Given superpower frictions, Vietnamese leaders will have to carefully manage positioning and dialogue to ensure that important trade relationships are not derailed.



Merchandise Trade by Origin (2015)

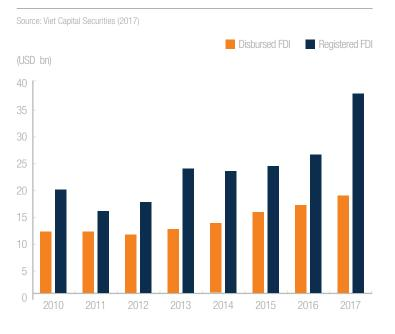


Merchandise Trade by Destination (2015)

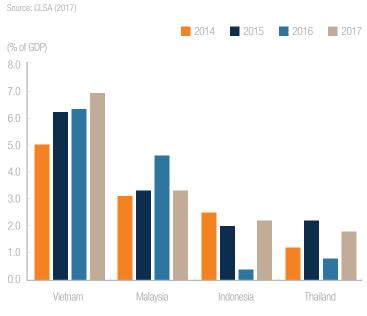


Beyond the trade equation, Vietnam is on track towards building a globally competitive manufacturing hub on a positive feedback loop of significantly higher foreign direct investments (FDI) on a sequential and regionally comparative basis. This foreign capital catalyzes infrastructure investments, such as roads, ports, and urban mass transit systems for even greater manufacturingrelated inflows. Tellingly, Vietnam has risen 14 places to No. 68 in The World Bank's "Doing Business 2018" rankings⁴ with the most reforms globally in the past 15 years alongside Indonesia (39 reforms).5

FDI Historical Trend



Regional Comparative FDI




⁴ World Bank Doing Business (2018)

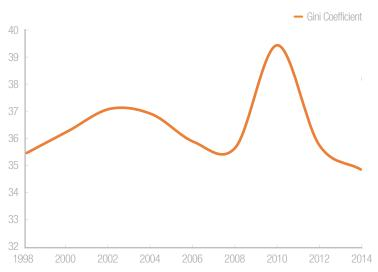


Trickle Down to Consumption

Not only has Vietnam's growth been resilient and steady thanks to a supportive external makeup, but it has also been inclusive for the population, as demonstrated by a restrained Gini coefficient. The poverty rate, as measured in the percentage of households making less than \$1.90 a day, fell from more than 40% in the late 1990s to merely 2% in 2014 (latest available data). The surge of manufacturing-led FDI is lifting the economy as a whole, and more importantly alleviating poverty and improving welfare. In a single generation, Vietnam has gone from one of the world's poorest countries to leapfrogging into middle-income status, as per capita income was US\$ 1,260⁶ in 2011. As millions are lifted out of poverty into the consuming middle-class, consumption is a beneficiary from the positive trickle-down effect, with key sectors benefiting in consumer staples & discretionary-related industries (e.g. modern grocery retail and jewelry) and healthcare.

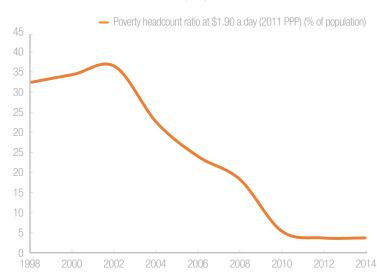
Equitable and Inclusive Economic Growth





Sharp Reduction in Poverty



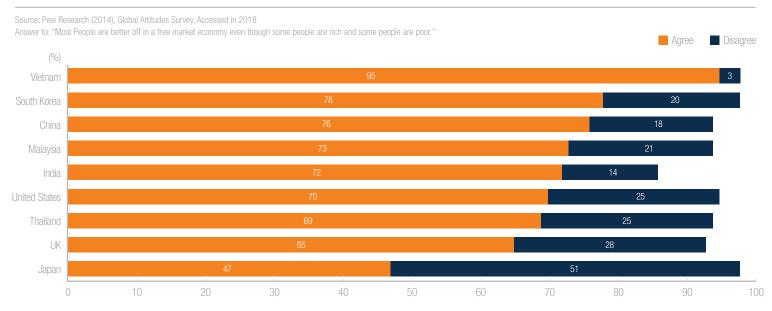


Bright Future, Bigger Cities

Sentiment around consumption draws from an extraordinary sense of enthusiasm towards the future opportunities that free markets afford. An overwhelming majority of the population favors the free market system and Vietnamese are among the most optimistic about their children's future. These feelings of goodwill are noteworthy as they translate into greater consumer spending, and more confidence among company management, the government, and investors.



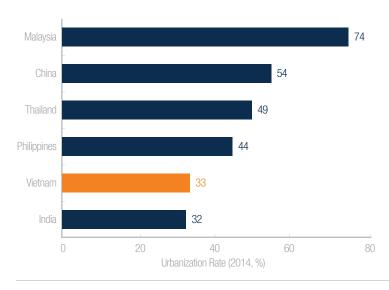
Embracing the Invisible Hand of Capitalism



Vietnam is also at a relatively nascent stage of urbanization. As the population migrates into urban clusters it will unlock further productivity and value. According to Credit Suisse, each fivepercentage-point gain in the share of citizens living in urban areas yields a 10% increase in per-capita economic activity. This is a multi-decade undercurrent in a country of more than 90 million, representing a widespread transformation that will benefit all segments of society.

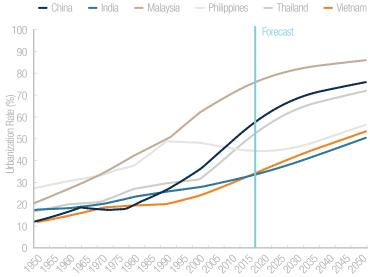
Urbanization Today...

Source: United Nations Population Division, World Urbanization Prospects (2014 Revision), Mirae Asset Global Investments, Accessed in 2018



...And Tomorrow

Source: United Nations Population Division, World Urbanization Prospects (2014 Revision), Mirae Asset





Learning From Bubbles: Macro Conditions Have Improved

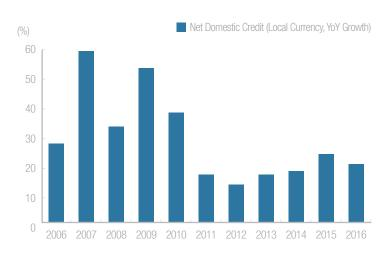
A key question foreign investors need to consider before investing in a "frontier market" like Vietnam is macroeconomic and social stability. Historically, Vietnam's growth has been characterized by boom and bust cycles. Massive credit growth led to asset bubbles, which later collapsed as credit growth pushed up inflation. The government overstimulated the economy in 2009-10, after the global financial crisis, which caused more than 25% inflation in 2011, and a 25% depreciation of the Vietnamese dong

over 2009-11. This changed after 2012 when the government adopted policies that encouraged more macro-economic certainty and predictability.

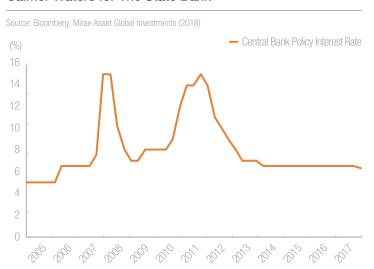
Better policy conditions should translate into a stable Vietnamese dong, normalized monetary policy, and an overall healthy and stable macro environment. This certainty should encourage capital expenditures and investments from businesses and open the wallets of consumers.

Asset Bubbles - Unlikely to Repeat

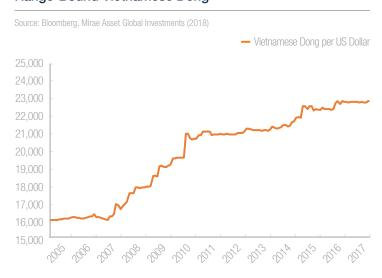




Calmer Waters for The State Bank



Range-Bound Vietnamese Dong

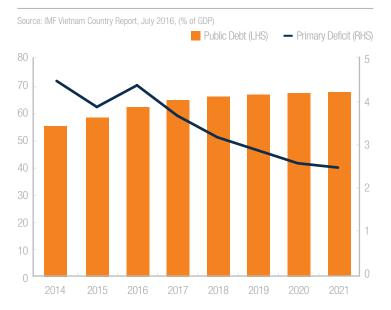




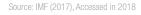
While public finances and fiscal management remain a weakness for the government, public and general government debt are lower relative to peers while fiscal deficits have come down considerably in recent years to around 3% of GDP.⁸ Curbs on

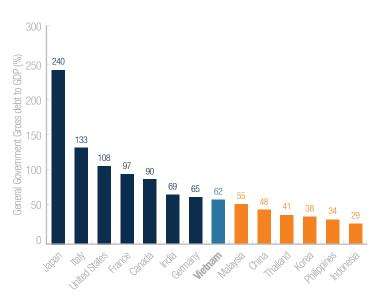
further expenditures will be essential to bringing down the public debt going forward. The current account is affected by import volatility, to the detriment of trade, and is a closely monitored metric by the government and investors alike.

Stabilized Government Debt



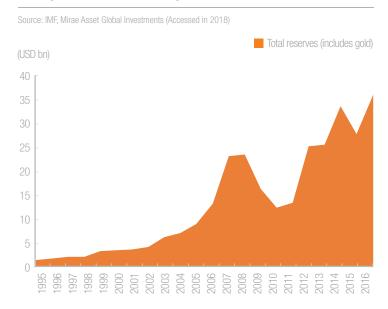
Comparatively Low Government Debt to GDP





A sustained level of FDI will sufficiently buttress economic growth and foreign reserves and offer some headroom to current account pressures. Moreover, inflows from foreign direct investors give us confidence that this is a manageable situation for Vietnamese authorities.

Foreign Reserves Touching New Peaks



⁸ IMF World Country Report (July 2016) Vietnam: Tail of the Dragon 8



FDI Flows Offsetting Current Account



An Embryonic Equity Market Full of Life

The market capitalization of MSCI Vietnam has rocketed up to US\$ 18 billion from US\$ 2.7 billion over a decade ago, while the number of constituents has crept up from seven in 2007 to 15 in 2017. While this remains an arguably small slice of emerging markets — the MSCI Emerging Markets Index is over US\$ 5.8 trillion and comprised of 846 constituents⁹ as of January 2018 — we argue that the economics will feed through into a growing equity market pie as the Vietnamese economic engine rolls on and companies service a wealthier consumer. As companies go public with enhanced earnings, foreign investors will seek them out in order to participate in the Vietnamese growth story.

Constituents: 15

MSCI Vietnam: Increasing Market Size, Depth, and Diversity

Source: FactSet, Mirae Asset Global Investments (2018)

Constituents: 7



⁹ MSCI (January 2018) Vietnam: Tail of the Dragon 9

Constituents: 9



Capital Allocation, Infrastructure Expansion, and Productivity Growth

The World Bank Group estimates that one unit of capital in the Vietnamese private sector generates three times the amount of revenue compared to SOEs. 10 The export composition of the country has shifted remarkably over the past decade, from commodities to computers, electronics, textiles, garments, and phone components, constituting a healthy mix that bodes well for the country over the medium-term. On a long-term horizon, investments in human capital are certainly warranted and would yield considerable dividends and upside in offshore segments of data, IT, and business process outsourcing, to name a few. Infrastructure such as roads and ports should be improved to lower logistic input time and monetary costs. Furthermore, it is imperative that the country prepare for higher value-added services by better equipping the country with technology capabilities.

Value Chain Evolution in Exports

Vietnam's Top Ten Exports (% of Total)	2008	2014	2016 to July
Phones & Spare Parts	0	16	20
Textiles & Garments	15	14	14
Computer, electronics	4	8	10
Footwear	8	7	8
Wooden products	5	4	4
Aqua products	7	5	4
Coffee	3	2	2
Rice	5	2	1
Crude Oil	17	5	1
Rubber	3	1	1

Riding the Tail of the Dragon

There are two ways in which investors may ride the Vietnamese tail of the dragon: ride the beta wave or capitalize on market inefficiencies for alpha. Whereas many countries are hard pressed to realize their inherent potential, Vietnam excites us as the country is coming into its own through reform, market liberalization, an embrace of free trade, favorable demographics, consumer and business optimism, and predictable macroeconomic and social policies. While there are undoubtedly risks in terms of geopolitics (e.g. South China Sea) and the global trade landscape (e.g. protectionism), Vietnam's favorable track record suggests that the structural developments are here to stay and will only become more significant in the future.

Vietnam excites us as the country is coming into its own through reform, market liberalization, an embrace of free trade, favorable demographics, consumer and business optimism, and predictable macro-economic and social policies.



Global Offices

Mirae Asset Global Investments

12F, Tower 1, 33, Jong-ro, Jongno-gu, Seoul, 03159, Republic of Korea Tel.+82-2-3774-8200

Mirae Asset Global Investments (HK)

Level 15, Three Pacific Place, 1 Queen's Road East, Hong Kong, HK Tel.+852-2295-1500

Mirae Asset Global Investments (UK)

4-6 Royal Exchange Buildings, London, EC3V 3NL, United Kingdom Tel. +44-20-7715-9900

Mirae Asset Global Investments (USA)

1350 Avenue of the Americas, 33rd Floor, New York, NY, 10019, USA Tel. +1-212-205-8300

Mirae Asset Global Investments (Taiwan)

6F, NO. 42, Sec.2 Zhongshan N. Rd., Taipei City 10445, Taiwan (R.O.C) Tel. +886-2-7725-7555

Mirae Asset Global Investments (India)

Unit No. 606, 6th Floor, Windsor Building Off. C.S.T Road, Vidyanagari Marg. Kalina, Sanatacruz (East), Mumbai 400 098, India Tel. +91-22-6780-0300

Mirae Asset Global Investments (Brazil)

Rua Olimpíadas, 194/200, 12 Andar, CJ 121, Vila Olímpia São Paulo, CEP 04551-000, Brazil Tel: +55-11-2608-8500

Disclaimer

This document has been prepared for presentation, illustration and discussion purpose only and is not legally binding. Whilst complied from sources Mirae Asset Global Investments believes to be accurate, no representation, warranty, assurance or implication to the accuracy, completeness or adequacy from defect of any kind is made. The division, group, subsidiary or affiliate of Mirae Asset Global Investments which produced this document shall not be liable to the recipient or controlling shareholders of the recipient resulting from its use. The views and information discussed or referred in this report are as of the date of publication, are subject to change and may not reflect the current views of the writer(s). The views expressed represent an assessment of market conditions at a specific point in time, are to be treated as opinions only and should not be relied upon as investment advice regarding a particular investment or markets in general. In addition, the opinions expressed are those of the writer(s) and may differ from those of other Mirae Asset Global Investments' investment professionals.

The provision of this document shall not be deemed as constituting any offer, acceptance, or promise of any further contract or amendment to any contract which may exist between the parties. It should not be distributed to any other party except with the written consent of Mirae Asset Global Investments. Nothing herein contained shall be construed as granting the recipient whether directly or indirectly or by implication, any license or right, under any copy right or intellectual property rights to use the information herein. This document may include reference data from third-party sources and Mirae Asset Global Investments has not conducted any audit, validation, or verification of such data. Mirae Asset Global Investments accepts no liability for any loss or damage of any kind resulting out of the unauthorized use of this document. Investment involves risk. Past performance figures are not indicative of future performance. Forward-looking statements are not guarantees of performance. The information presented is not intended to provide specific investment advice. Please carefully read through the offering documents and seek independent professional advice before you make any investment decision. Products, services, and information may not be available in your jurisdiction and may be offered by affiliates, subsidiaries, and/or distributors of Mirae Asset Global Investments as stipulated by local laws and regulations. Please consult with your professional adviser for further information on the availability of products and services within your jurisdiction.

Australia: Mirae Asset Global Investments (HK) Limited is exempt from the requirement to hold an Australian financial services license in respect of the financial services it provides in Australia. Mirae Asset Global Investments (HK) Limited is authorised and regulated by the Securities and Futures Commission of Hong Kong under Hong Kong laws, which differ from Australian laws. For Wholesale Clients only.

Hong Kong: Before making any investment decision to invest in the Fund, investors should read the Fund's Prospectus and the Information for Hong Kong Investors of the Fund for details and the risk factors. Investors should ensure they fully understand the risks associated with the Fund and should also consider their own investment objective and risk tolerance level. Investors are also advised to seek independent professional advice before making any investment. This document is issued by Mirae Asset Global Investments and has not been reviewed by the Hong Kong Securities and Futures Commission.

United Kingdom: This document does not explain all the risks involved in investing in the Fund and therefore you should ensure that you read the Prospectus and the Key Investor Information Documents ("KIID") which contain further information including the applicable risk warnings. The taxation position affecting UK investors is outlined in the Prospectus. The Prospectus and KIID for the Fund are available free of charge from http://investments.miraeasset.eu, or from Mirae Asset Global Investments (UK) Ltd., 4th Floor, 4-6 Royal Exchange Buildings, London EC3V 3NL, United Kingdom, telephone +44 (0)20 7715 9900.

This document has been approved for issue in the United Kingdom by Mirae Asset Global Investments (UK) Ltd, a company incorporated in England & Wales with registered number 06044802, and having its registered office at 4th Floor, 4-6 Royal Exchange Buildings, London EC3V 3NL, United Kingdom. Mirae Asset Global Investments (UK) Ltd. is authorised and regulated by the Financial Conduct Authority with firm reference number 467535.

United States: An investor should consider the Fund's investment objectives, risks, charges and expenses carefully before investing. This and other important information about the investment company can be found in the Fund's prospectus. To obtain a prospectus, contact your financial advisor or call (888) 335-3417. Please read the prospectus carefully before investing.

India: Mutual Fund investments are subject to market risks, read all scheme related documents carefully.